

ENABLING NEW POSSIBILITIES

26TH Annual General Meeting of Opcom Holdings Berhad will be conducted on a fully virtual basis through remote participation and electronic voting via online meeting platform provided by Mega Corporate Services Sdn. Bhd. on Wednesday, 29 September 2021 at 2.00 p.m.

WHAT'S INSIDE...

2	Vision & Mission & Values	34	Audit Committee Report
4	Corporate Information	36	Nominating & Remuneration Committee Report
5	Corporate Structure	39	Statement on Risk Management & Internal Control
6	Financial Highlights	44	Additional Compliance Information
8	Financial Calendar	48	Financial Statements
10	Management Discussion & Analysis	126	List of Property
12	Board of Directors	127	Analysis of Shareholdings
14	Board of Directors' Profile	130	Notice of Annual General Meeting
20	Senior Management's Profile	133	Statement Accompanying Notice of Annual General Meeting
22	Sustainability Statement	134	Personal Data Protection Act 2010
26	Corporate Governance Overview Statement		Proxy Form

Vision


An affordable broadband infrastructure for all Malaysians.

Mission

To deliver high quality and well-engineered products, supported by timely delivery and excellent customer service.

To provide the means and resources to promote equality, learning and growth initiatives aimed at the development of our employees to attain their true potential in order to sustain the future human resource needs of the organisation.

To diversify and venture into other businesses which support the long term growth of the Group.

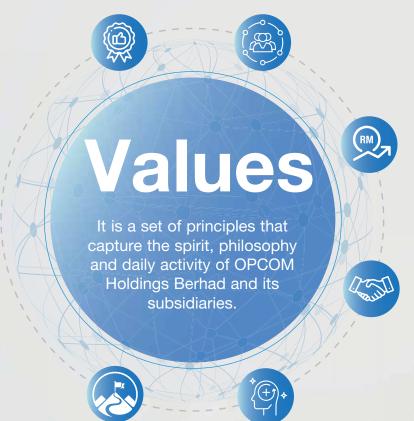


Superior Quality

Everything that OPCOM does or provides for internal and external stakeholders will be exceptionally recognised for superior quality based on world class standards.

Community

OPCOM is a responsible corporate citizen towards creating significant national, economic and social impacts in ways that make a meaningful difference to people's lives.



Value

All our activities are geared towards creating value for the organisation.

Commitment

We are committed to our promises to clients and employees and their families.

Challenge

We have, with the strong leadership of our management team over the years, managed to build up a healthy and successful working relationship for and with our employees.

Through the combination of foreign and local expertise, our team of highly motivated and committed employees has been able to realize our true potential in offering our customers the best products and services at very competitive prices.

Attitude

We believe that promoting and cultivating a positive outlook with forward looking attitude are essential in achieving our goals.

Corporate Information

BOARD OF DIRECTORS

Dato' Mazlin Bin MD Junid Chairman Independent Non-Executive Director

Ong Soon Lim Executive Director

Sven Janne Sjödén Non-Independent Non-Executive Director Chan Bee Lean (f)
Non-Independent Non-Executive Director

Magnus Kreuger Independent Non-Executive Director

Teh Li King Non-Independent Non-Executive Director

AUDIT COMMITTEE

Chairman

Magnus Kreuger

Members

Dato' Mazlin Bin MD Junid Chan Bee Lean (f)

NOMINATING & REMUNERATION COMMITTEE

Chairman

Magnus Kreuger

Members

Dato' Mazlin Bin MD Junid Sven Janne Sjödén

TENDER COMMITTEE

Chairman

Magnus Kreuger

Members

Sven Janne Sjödén Ong Soon Lim

COMPANY SECRETARIES

Ng Heng Hooi MAICSA 7048492 SSM Practicing Certificate No. 202008002923 Wong Mee Kiat (f) MAICSA 7058813 SSM Practicing Certificate No. 202008001958

REGISTERED OFFICE

B03-B-13-1, Level 13, Menara 3A KL Eco City, No. 3, Jalan Bangsar 59200 Kuala Lumpur, Malaysia

Tel: 03 2280 6388 Fax: 03 2280 6399

REGISTRAR

Boardroom Share Registrars Sdn. Bhd. Registration No. 199601006647 (378993-D) 11th Floor, Menara Symphony No. 5, Jalan Professor Khoo Kay Kim Seksyen 13 46200 Petaling Jaya Selangor Darul Ehsan Malaysia Tel: 03 7890 4700

Tel: 03 7890 4700 Fax: 03 7890 4670

AUDITORS

Crowe Malaysia PLT 201906000005 (LLP0018817-LCA & AF1018)
Chartered Accountants
Level 16, Tower C, Megan Avenue 2
12 Jalan Yap Kwan Seng
50450 Kuala Lumpur
Malaysia

Tel: 03 2788 9999 Fax: 03 2788 9998

PRINCIPAL BANKER

RHB Bank Berhad
Registration No. 196501000373 (6171-M)
Level 7, Tower Three
RHB Centre
Jalan Tun Razak
50400 Kuala Lumpur
Tel: 03 9287 8888

Tel: 03 9287 8888 Fax: 03 9287 9000

STOCK EXCHANGE LISTING

ACE Market Bursa Malaysia Securities Berhad Stock Code: 0035

WEBSITE

www.opcom.com.my

Corporate Structure



OPCOM HOLDINGS BERHAD Registration No. 199401036979 (322661-W)

70%

OPCOM CABLES SDN. BHD.

Registration No. 199401037005 (322687-T)

Manufacturing of fibre optic cables, systems and accessories and provision of engineering services 90%

OPCOM ENGINEERING SERVICES SDN. BHD.

Registration No. 201701015735 (1229899-M)

Provision of engineering services to telecommunications and power utilities industry, and act as distribution agent and solution provider for telecommunications products in

Malaysia

100%

UNIGEL COMPOUNDS SDN. BHD.

Registration No. 199701027440 (442938-M)

Manufacturing and trading of cable filling and flooding compounds, and trading of industrial products 100%

OPCOM TRADING SDN. BHD.

Registration No. 201501029894 (1155217-D)

Dormant

100%

OPCOM SHARED SERVICES SDN. BHD.

Registration No. 200401027054 (665562-M)

Provision of human resource management services

40%

UNIGEL (UK) LIMITED

(Company No. 03032651) (Incorporated in United Kingdom)

Manufacture and sales of cable filling and flooding compounds and associated pumping and delivery equipment

40%

UNIGEL IP

(Company No. 2143521) (Incorporated in Hong Kong)

> Provision of licensing services for intellectual property rights

Financial Highlights 5-year Financial Track Record

OPERATING RESULTS (RM MILLION)	2017	2018	2019	2020	2021
Revenue		103.87	74.58	44.45	66.99
Profit/(Loss) before taxation	8.11	6.18	(1.03)	(10.08)	3.39
Net profit/(loss) attributable to owners of the Company	7.20	6.68	0.45	(7.90)	2.59
KEY FINANCIAL POSITION DATA (RM MILLION)					
Property, plant and equipment	42.27	40.59	44.52	27.31¹	24.40
Total assets	131.88	129.33	115.86	107.51	118.19
Share capital	32.25	32.25	32.25	32.25	32.25
Shareholders' funds	88.65	88.19	88.63	82.62	83.93
SHARE INFORMATION PER SHARE (SEN)					
Basic earnings/(loss)	4.46	4.15	0.28	(4.90)	1.60
Net dividend	2.00	2.00	1.25	-	-
Net assets	54.98	54.69	54.96	51.24	52.05
FINANCIAL RATIOS (%)					
Return on total assets	5.50	4.20	(1.33)	(9.95)	2.72
Return on shareholders' equity	8.12	7.58	0.51	(9.56)	3.08

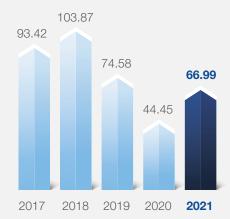
Note:

Reclassification of RM12.35 million (long-term leasehold land and motor vehicle) due to adoption of MFRS16.

Financial Highlghts

5-year Financial Track Record cont'd

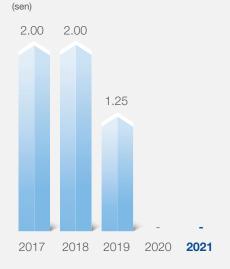
REVENUE (RM Million)



BASIC EARNINGS/(LOSS) PER SHARE



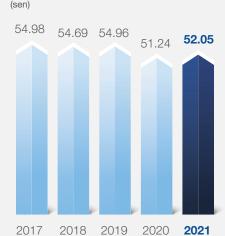
NET DIVIDEND PER SHARE



NET PROFIT/(LOSS) ATTRIBUTABLE TO OWNERS OF THE COMPANY



NET ASSETS PER SHARE



RETURN ON SHAREHOLDERS' EQUITY

